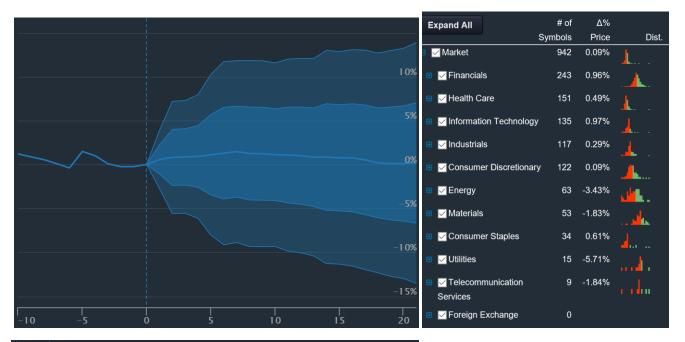
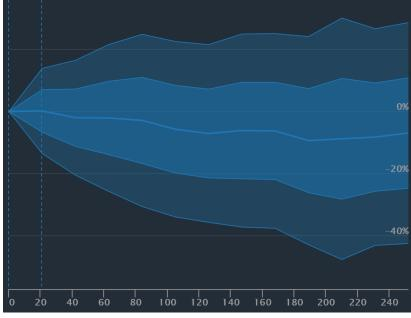
Insignificantly Bullish Annual Event Studies 2015 – 2008

Run Date: April 2016

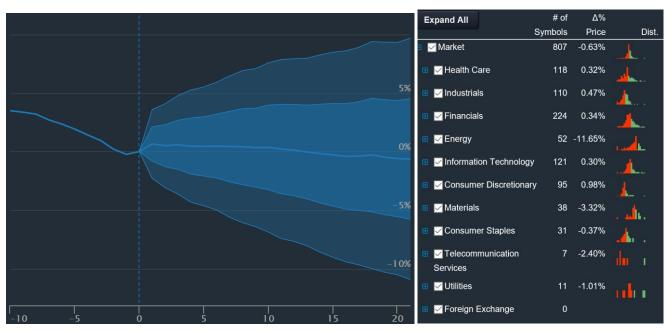
2015

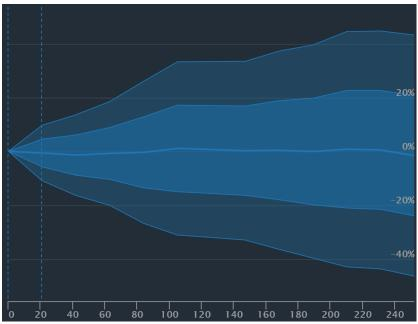
1,224 Total Events



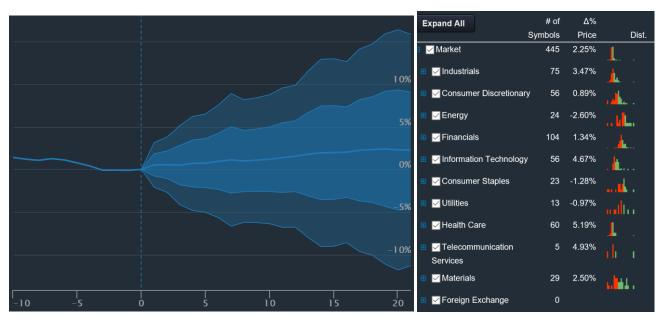


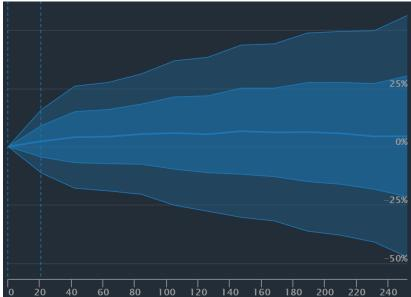
Total Scan Result	21 days	42 days	63 days	84 days	105 days	126 days	147 days	168 days	189 days	210 days	231 days	252 days
Average Return	0.17%	-2.01%▼	-2.10% ▼	-2.88%▼	-5.72%▼	-7.10% ▼	-6.14%▼	-6.28%▼	-9.39%~	-8.80%▼	-8.25%▼	-6.95%▼
Std dev for aggregate	13.12%	18.49%	23.65%	27.74%	28.26%	28.62%	31.09%	31.36%	33.52%	38.89%	34.91%	35.58%
Skewness (i)	2.22	1.53	1.92	1.90	0.39	-0.35	-0.23	0.27	-0.47	3.94	-1.11	-0.66
Kurtosis 1	26.74	15.34	23.66	18.80	5.49	3.02	3.80	7.89	8.20	88.51	16.03	18.68



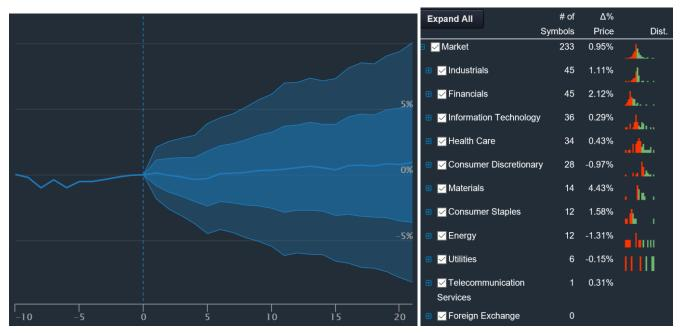


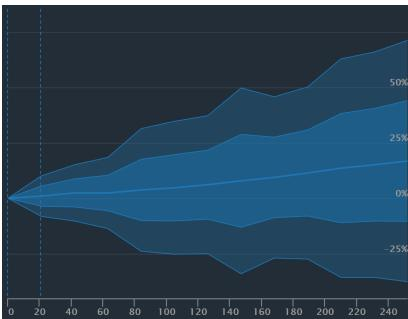
Total Scan Result	21 days	42 days	63 days	84 days	105 days	126 days	147 days	168 days	189 days	210 days	231 days	252 days
Average Return	-0.63%	-1.41%~	-0.79%~	-0.38%▼	1.07%	0.66%*	0.23%*	0.40%	-0.08%~	0.76%	0.51%	-1.59%~
Std dev for aggregate	9.92%	14.98%	19.28%	26.38%	32.16%	32.65%	33.16%	36.78%	39.54%	43.66%	44.15%	44.75%
Skewness (1)	-0.45	0.66	1.40	4.01	5.21	3.28	2.31	2.80	3.00	2.93	2.49	2.16
Kurtosis 1	7.96	8.27	15.76	48.01	59.58	24.02	13.84	18.79	21.53	17.85	14.78	11.91



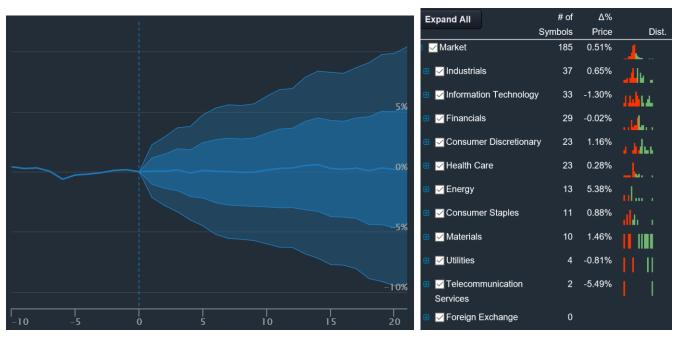


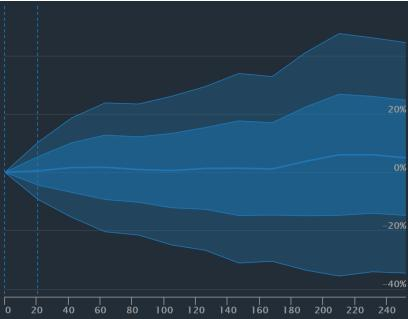
Total Scan Result	21 days	42 days	63 days	84 days	105 days	126 days	147 days	168 days	189 days	210 days	231 days	252 days
Average Return	2.28%	4.05%	4.27%	5.36%▲	5.82%▲	5.30%	6.62%	6.11%	6.24%	5.70%	4.38%	4.45%
Std dev for aggregate	14.11%	21.88%	23.25%	25.81%	31.00%	33.02%	36.93%	37.98%	42.49%	43.71%	45.33%	51.80%
Skewness (i)	6.78	5.91	4.25	2.43	2.99	2.87	2.97	3.40	3.89	4.56	5.17	6.16
Kurtosis 1	95.02	57.45	34.05	12.86	17.21	16.81	18.19	24.67	28.69	42.47	54.25	69.53



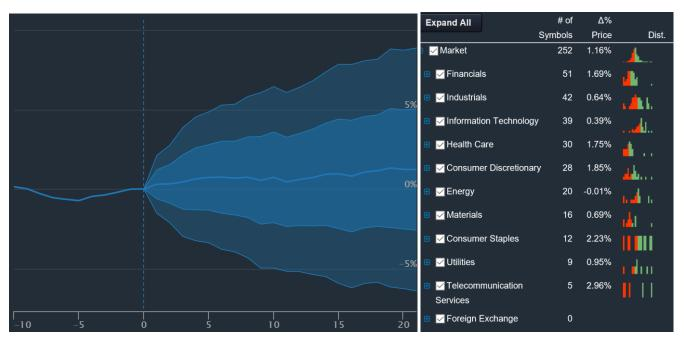


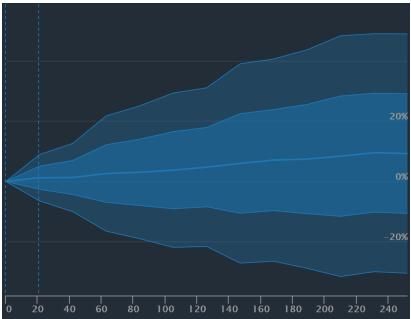
Total Scan Result	21 days	42 days	63 days	84 days	105 days	126 days	147 days	168 days	189 days	210 days	231 days	252 days
Average Return	0.94%	2.39%	2.37%	3.73%	4.72%	6.10%	7.84%	9.38%	11.37%	13.55%	15.09%	16.76%
Std dev for aggregate	8.59%	12.68%	16.02%	27.63%	29.92%	31.08%	41.83%	36.30%	38.77%	49.22%	50.74%	54.36%
Skewness i	0.82	0.57	1.74	8.71	8.57	8.13	8.58	4.25	3.38	5.19	4.26	3.86
Kurtosis i	3.74	2.52	15.18	112.45	109.54	102.01	106.43	32.89	20.84	40.01	29.61	24.49



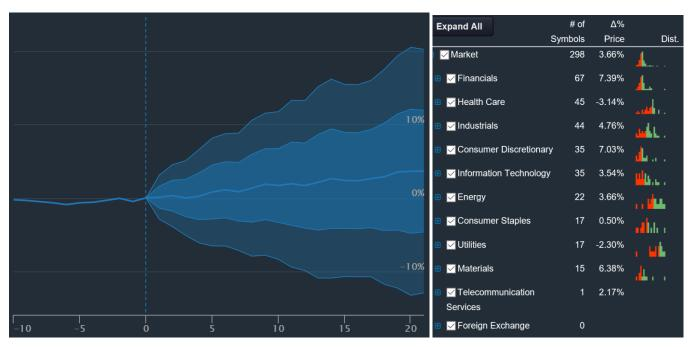


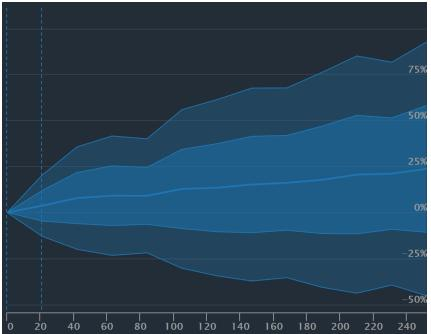
Total Scan Result	21 days	42 days	63 days	84 days	105 days	126 days	147 days	168 days	189 days	210 days	231 days	252 days
Average Return	0.51%	1.63%	1.72%	0.96%	0.59%	1.35%	1.40%	1.17%	3.77%	6.02%	6.01%	4.98%
Std dev for aggregate	9.66%	17.04%	22.11%	22.48%	25.53%	28.09%	32.52%	31.70%	37.34%	41.59%	40.14%	39.55%
Skewness (1)	1.13	3.33	2.81	1.43	1.35	2.41	3.10	1.89	2.30	2.43	1.91	1.38
Kurtosis 3	6.09	26.19	19.06	5.75	5.31	12.19	18.43	8.63	11.94	12.80	9.08	5.00



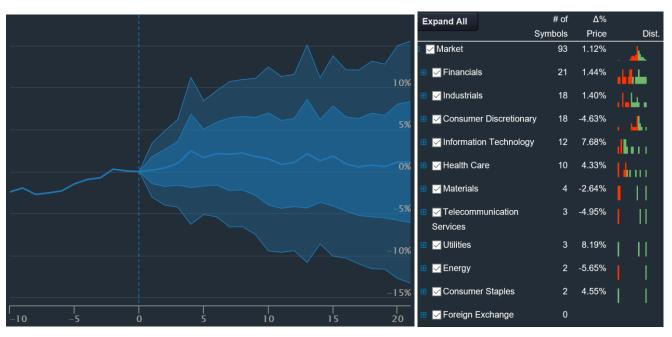


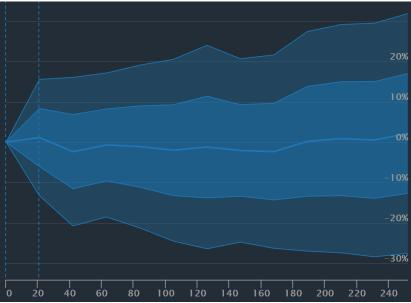
Total Scan Result	21 days	42 days	63 days	84 days	105 days	126 days	147 days	168 days	189 days	210 days	231 days	252 days
Average Return	1.23%	1.30%	2.63%*	3.03%	3.73%	4.74%	5.97%	7.07%	7.42%	8.38%	9.52%	9.24%
Std dev for aggregate	7.50%	11.30%	19.09%	22.00%	25.55%	26.28%	33.01%	33.49%	36.21%	39.88%	39.41%	39.65%
Skewness i	0.77	0.24	3.55	3.71	6.08	4.50	7.42	6.37	4.93	5.23	3.56	2.52
Kurtosis (1)	3.44	3.33	30.53	32.96	68.18	43.73	90.82	72.51	47.87	51.47	25.94	11.94





Total Scan Result	21 days	42 days	63 days	84 days	105 days	126 days	147 days	168 days	189 days	210 days	231 days	252 days
Average Return	3.65%	7.84%	9.12%	9.05%	12.79%	13.45%	15.19%	16.12%	17.72%	20.58%	21.11%	23.70%
Std dev for aggregate	16.90%	27.80%	32.41%	30.97%	43.07%	47.85%	52.39%	51.52%	58.34%	64.43%	60.53%	68.91%
Skewness i	2.23	2.96	3.46	2.01	3.01	3.46	3.34	2.66	3.09	3.00	2.95	3.20
Kurtosis 1	10.81	12.96	21.56	6.23	13.13	16.76	16.36	9.77	14.34	12.20	12.67	13.15





Total Scan Result	21 days	42 days	63 days	84 days	105 days	126 days	147 days	168 days	189 days	210 days	231 days	252 days
Average Return	1.12%	-2.35%▼	-0.70%▼	-1.09%~	-2 .00% ▼	-1.22%▼	-2 .06% ▼	-2.35%~	0.20%	0.86%	0.53%	2.16%
Std dev for aggregate	13.86%	18.40%	17.82%	20.17%	22.51%	25.18%	22.70%	23.95%	27.20%	28.26%	28.93%	29.68%
Skewness (i)	-1.20	-0.80	0.01	0.01	0.50	1.42	0.92	0.41	0.95	0.77	0.87	0.59
Kurtosis (i)	5.10	1.40	0.01	-0.23	1.24	5.26	3.55	2.55	2.20	0.83	1.14	0.12